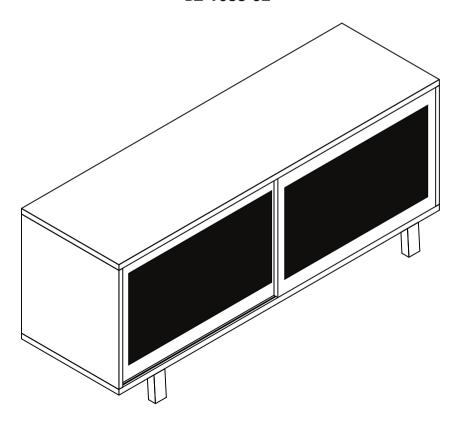


ASSEMBLY INSTRUCTIONS.

ASHTON MEDIA CONSOLE BLACK

BZ-1066-02



THANK YOU FOR YOUR PURCHASE!

PARTS & HARDWARE.

PART LIST

| NO. | DESCRIPTION | IMAGE | Qty |
|-----|------------------|-------|-----|
| Α. | MEDIA CONSOLE | | 1 |
| В. | LEG | | 2 |
| C. | MIDDLE LEG | 4 | 1 |

HARDWARE LIST

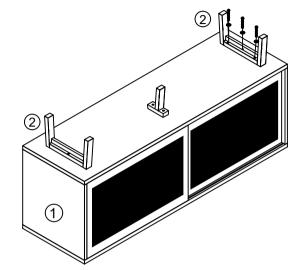
| D. | Allen Bolt 6 x 25 mm | 8 |
|----|-------------------------|---|
| E. | Washer 8 x 16 mm | 8 |
| F. | Allen Key 4mm | 1 |
| | | |

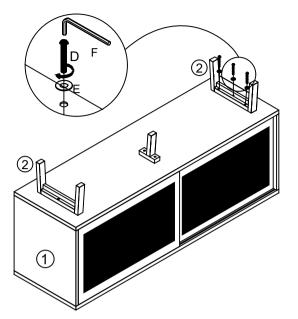
NOTES.

Thank you for purchasing this quality product! Be sure to check all packing material carefully for small part that May have come loose inside the carton during shipping.

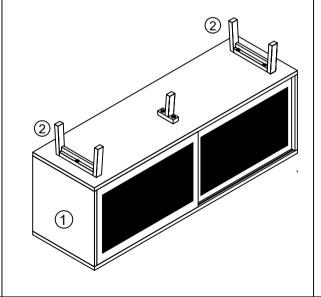
CAUTION: The Item is heavy, assembly should be performed by four people.







STEP 3.





STEP 2.

